


DATASHEET

1.6mm Round Subminiature Reverse Package Phototransistor PT26-21B/TR8



Features

- Fast response time
- High photo sensitivity
- Small junction capacitance
- Pb free
- The product itself will remain within RoHS compliant version.
- Compliance with EU REACH
- Compliance Halogen Free.(Br<900 ppm,Cl<900 ppm,Br+Cl<1500 ppm)

Descriptions

• PT26-21B/TR8 is a phototransistor in miniature SMD package which is molded in a black with spherical top view lens. The device is Spectrally matched to visible and infrared emitting diode.

Applications

- Miniature switch
- Counters and sorter
- Position sensor
- Infrared applied system
- Encoder

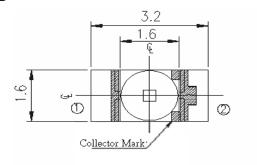
Device Selection Guide

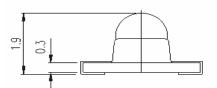
Part Category	Chip Material	Lens Color		
PT	Silicon	Black		

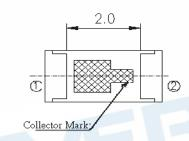
www.everlight.com

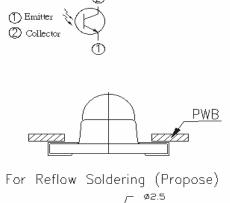
EVERLIGHT

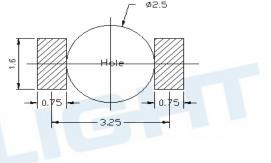
Package Dimensions





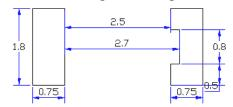






Notes: 1.All dimensions are in millimeters

- 2.Tolerances unless dimensions ±0.1mm
- 3.Below is stencil design suggestion (Reference):
 - Solder paste : Sn/Ag3.0/Cu0.5
 - Stencil thickness : 0.10mm
 - Stencil design drawing :



4. Suggested pad dimension is just for reference only.

Please modify the pad dimension based on individual need.

Absolute Maximum Ratings (Ta=25°C)

Symbol	Rating	Units	
V _{CEO}	30	V	
V _{ECO}	5	V	
I _C	20	mA	
T _{opr}	-25 ~ +85	°C	
T _{stg}	-40 ~ +85	°C	
T _{sol}	260	°C	
P _d	75	mW	
	V _{CEO} V _{ECO} I _C T _{opr} T _{stg} T _{sol}	$\begin{array}{c c c c c c c c c c c c c c c c c c c $	

Notes: *1: Soldering time \leq 5 seconds.

Electro-Optical Characteristics (Ta=25°C)

Parameter	Symbol	Condition	Min	Тур	Max	Unit
Rang Of Spectral Bandwidth	$\lambda_{0.5}$		730		1100	nm
Wavelength Of Peak Sensitivity	λ _P			940		nm
Collector-Emitter Breakdown Voltage	BV _{CEO}	I _C =100µA Ee=0mW/cm ²	30			V
Emitter-Collector Breakdown Voltage	BV _{ECO}	I _E =100μA Ee=0mW/cm ²	5			V
Collector-Emitter Saturation Voltage	V _{CE(sat)}	I _C =2mA Ee=1mW/cm ²			0.4	V
Collector Dark Current	I _{CEO}	V _{CE} =20V Ee=0mW/cm ²			100	nA
On State Collector Current	I _{C(ON)}	V _{CE} =5V Ee=1mW/cm ²		2.6		mA

EVERLIGHT

Typical Electro-Optical Characteristics Curves

Fig.1 Spectral Sensitivity

Fig.2 Collector Current vs. Irradiance

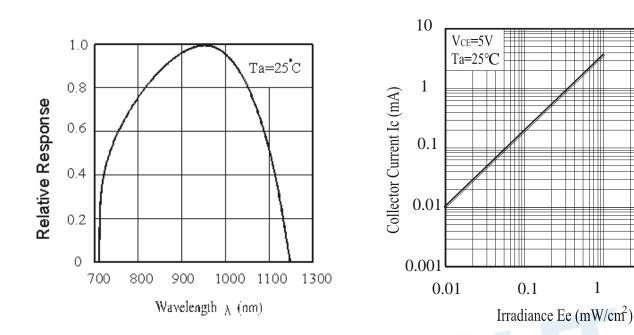
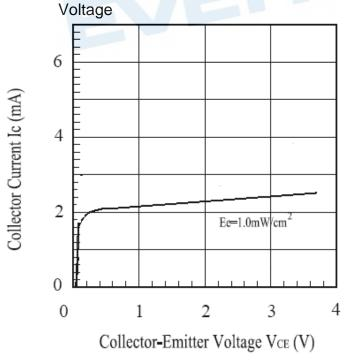


Fig.3 Collector Current vs. Collector-Emitter



10

EVERLIGHT

Precautions For Use

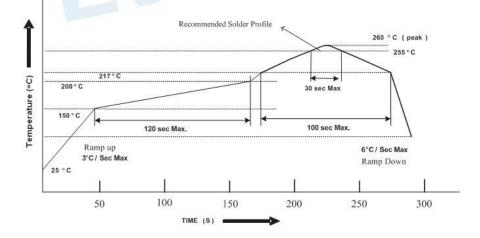
1. Over-current-proof

Customer must apply resistors for protection, otherwise slight voltage shift will cause big current change (Burn out will happen).

- 2. Storage
 - 2.1 Do not open moisture proof bag before the products are ready to use.
 - 2.2 Before opening the package, the Phototransistor should be kept at 10° C ~ 30° C and 90%RH or less.
 - 2.3 The Phototransistor suggested be used within one year.
 - 2.4 After opening the package, the devices must be stored at 10°C~30°C and ≤ 60%RH, and used within 168 hours (floor life). If unused Phototransistor remain, it should be stored in moisture proof packages.
 - 2.5 If the moisture absorbent material (desiccant material) has faded or unopened bag has exceeded the shelf life or devices (out of bag) have exceeded the floor life, baking treatment is required.
 - 2.6 If baking is required, refer to IPC/JEDEC J-STD-033 for bake procedure or recommend the following conditions:

96 hours at 60°C ± 5°C and < 5 % RH (reeled/tubed/loose units)

- 3. Soldering Condition
 - 3.1 Lead solder temperature profile



- 3.2 Reflow soldering should not be done more than two times.
- 3.3 When soldering, do not put stress on the LEDs during heating.
- 3.4 After soldering, do not warp the circuit board.

4.Soldering Iron

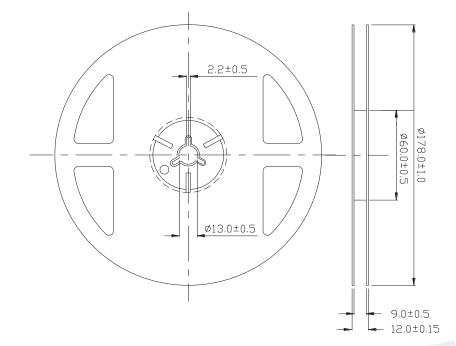
Each terminal is to go to the tip of soldering iron temperature less than 350° C for 3 seconds within once in less than the soldering iron capacity 25W. Leave two seconds and more intervals, and do soldering of each terminal. Be careful because the damage of the product is often started at the time of the hand solder.

5.Repairing

Repair should not be done after the LEDs have been soldered. When repairing is unavoidable, a double-head soldering iron should be used (as below figure). It should be confirmed beforehand whether the characteristics of the LEDs will or will not be damaged by repairing.

Data Sheet 1.6mm Round Subminiature Reverse Package Phototransistor PT26-21B/TR8

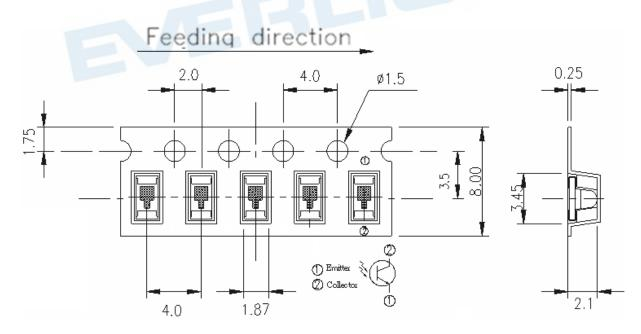
Package Dimensions



EVERLIGHT

Note: The tolerances unless mentioned are ±0.1mm, Unit: mm

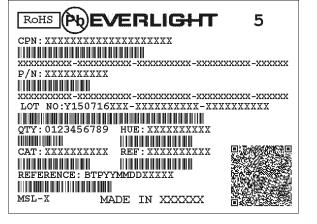
Carrier Tape Dimensions: (Loaded Quantity: 1500pcs/reel)



Note: The tolerances unless mentioned are ±0.1, unit=mm

Copyright © 2017, Everlight All Rights Reserved. Release Date :2017/4/25. Issue No: DPT-0000129. Rev:6

Label Form Specification



CPN: Customer's Production Number P/N : Production Number LOT No: Lot Number QTY: Packing Quantity HUE: Peak Wavelength CAT: Ranks REF: Reference MSL-X: MSL Level Made In: Manufacture place

EVERLIGHT

DISCLAIMER

- 1. EVERLIGHT reserves the right(s) on the adjustment of product material mix for the specification.
- 2. The product meets EVERLIGHT published specification for a period of twelve (12) months from date of shipment.
- 3. The graphs shown in this datasheet are representing typical data only and do not show guaranteed values.
- 4. When using this product, please observe the absolute maximum ratings and the instructions for using outlined in these specification sheets. EVERLIGHT assumes no responsibility for any damage resulting from the use of the product which does not comply with the absolute maximum ratings and the instructions included in these specification sheets.
- 5. These specification sheets include materials protected under copyright of EVERLIGHT. Reproduction in any form is prohibited without obtaining EVERLIGHT's prior consent.
- 6. This product is not intended to be used for military, aircraft, automotive, medical, life sustaining or life saving applications or any other application which can result in human injury or death. Please contact authorized Everlight sales agent for special application request.

EVERLIGHT ELECTRONICS CO., LTD. Office: No. 6-8, Zhonghua Rd., Shulin Dist.,

Copyright © 2017, Everlight All Rights Reserved. Release Date :2017/4/25. Issue No: DPT-0000129. Rev:6

New Taipei City 23860, Taiwan

Tel: 886-2-2685-6688 Fax: 886-2685-2699 [,] 6897

www.everlight.com

http://www.everlight.com